

Action code: IMMEDIATELY

# Lifting of Crankpin Bearing Cap for 26-90 Engines

Action Code: IMMEDIATELY

SL2013-572/PRP June 2013

## Concerns

Owners and operators of MAN B&W two-stroke marine engines. Type: MC-/MC-C and ME/ME-C/ME-B

# Summary

Check procedure for mounting of lifting tool for crankpin bearing cap, in order to ensure full contact between lifting tool and bearing cap and vertical mounting of eyebolt.

Dear Sirs

We have recently received a report on the improper use of the eyebolt for lifting the crankpin bearing cap. This led to breakage of the eyebolt and the crankpin bearing cap falling down.

Improper use of/tightening of eyebolts means a risk of injury to personnel and/or damage to engine components. We have therefore decided to re-inform you of our safety precautions.

Yours faithfully

ribuel form

Mikael C Jensen Vice President Engineering

(Nills B. Churn

**Niels B Clausen** Senior Manager Engine and System Application

# Head office (& postal address) MAN Diesel & Turbo

Teglholmsgade 41 2450 Copenhagen SV Denmark Phone: +45 33 85 11 00 Fax: +45 33 85 10 30 info-cph@mandieselturbo.com www.mandieselturbo.com

## ss) PrimeServ

 Teglholmsgade 41

 2450 Copenhagen SV

 Denmark

 Phone: +45 33 85 11 00

 Fax: +45 33 85 10 49

 PrimeServ-cph@mandieselturbo.com

#### Production

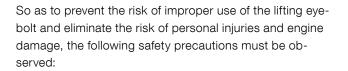
Teglholmsgade 35 2450 Copenhagen SV Denmark Phone: +45 33 85 11 00 Fax: +45 33 85 10 17 manufacturing-dk@mandieselturbo.com

## Forwarding & Receiving

Teglholmsgade 35 2450 Copenhagen SV Denmark Phone: +45 33 85 11 00 Fax: +45 33 85 10 16 shipping-cph@mandieselturbo.com

### MAN Diesel & Turbo

Branch of MAN Diesel & Turbo SE, Germany CVR No.: 31611792 Head office: Teglholmsgade 41 2450 Copenhagen SV, Denmark German Reg.No.: HRB 22056 Amtsgericht Augsburg



- Ensure full surface contact between the bearing cap and the eyebolt.
- Adjust the thread length of the eyebolt by means of discs/washers in order to ensure that the eyebolt is vertical when mounted.
- Before using the eyebolt, check the thread condition (scratches/cracks/bended), and take appropriate action if necessary.

We therefore ask you to warn your operating personnel about the above risks and to ensure that they follow the above safety precautions.

Furthermore, we have decided to introduce special eybolts for future engine designs. The solution for engines with a bore diameter of 70 cm and smaller is a special eyebolt shown in Fig. 1.

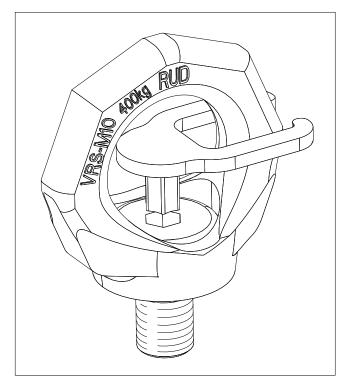


Fig. 1: Special eyebolt with swirl function

For engines with a bore diameter of 80 cm or larger, a new MDT lifting tool design will be used, see Fig. 2.

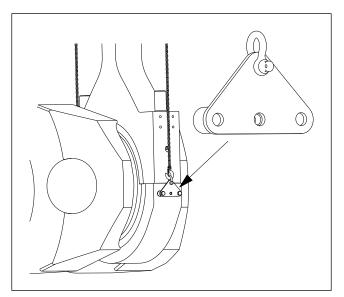


Fig. 2: Special lifting tool for 80-bore size engines or larger

MAN Diesel & Turbo offers this solution as an option to our customers with products in service.

Please contact PrimeServ-cph@mandieselturbo.com for price and availability.

If you have any questions regarding the content of this Service Letter, please contact our Maintenance Tools department, LEE3, via e-mail LEE3@mandieselturbo.com.